
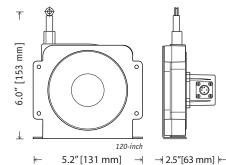
4..20mA • 0..10 Vdc Output Signal

Compact Mid-Range String Pot • Absolute Position 80, 120-inch Stroke Range Options Polycarbonate Enclosure • IP67 In Stock for Quick Delivery





SPECIFICATIONS

Stroke Range	80 inches (2032 mm), 120 inches (3048 mm)	
User Selectable Output Si	gnal	420 mA (2-wire) / 010 Vdc
Input Voltage, 420 mA option		8-40 VDC
Input Voltage, 010 Vdc o	ption	12-32 VDC
Accuracy		.35% FS.
Repeatability		.05% FS.
Resolution		essentially infinite
Measuring Cable	.019-inch dia.	nylon-coated stainless steel
Maximum Acceleration		10 g
Measuring Cable Tension		9 oz. (2,5 N) ±30%
Sensor	plastic-hyb	orid precision potentiometer
Cycle Life		≥ 250,000
Electrical Connection	M12 connector (mating plug included)	
Enclosure		glass-filled polycarbonate
Environmental		IP 67
Operating Temperature		0° to 160° F (-18° to 70° C)
Weight, 80-inch (not including bracket)		.6 lbs. (272 g
Weight, 120-inch (not including bracket)		1 lb. (453 g

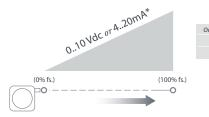


Suited for IP67 (wet) environments, the SGD provides a userselectable 4-20mA or 0-10VDC absolute linear position signal over an 80-inch or 120-inch full stroke range option. Signal selection is simply made by connecting the appropriate pins on the included connector or selecting the proper wires in the optional cordset.

Additionally, this sensor is constructed with a rugged polycarbonate body, an extremely durable spring-loaded stainless steel measuring cable and a mounting bracket that lets the customer mount this sensor in just about any direction. The SGD is in stock for quick delivery.

Customized options are also available for OEM customers.

Output Signal:



	signal endpoint tolerances		
Output Signal*	0% fs.	100% fs.	
420 mA	4 – 4.25 mA	19.2 – 20 mA	
010 Vdc	0 – .2 Vdc	9.5 – 10 Vdc	


*note: signal endpoints are set at the time of manufacture and cannot be adjusted

ORDERING INFORMATION

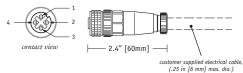


20630 Plummer Street • Chatsworth, CA 91311 tel: 800.423.5483 • +1.818.701.2750 • fax: +1.818.701.2799

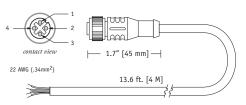


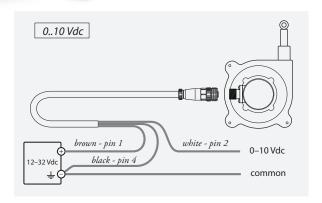


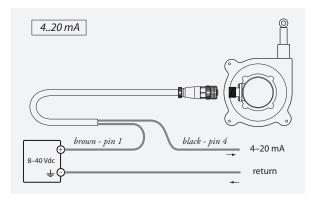
field installable connector (included)



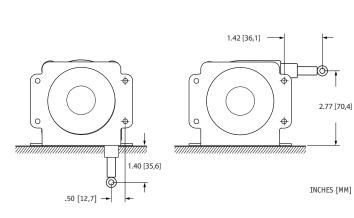
cordset, part no. 9036810-0040 (optional)



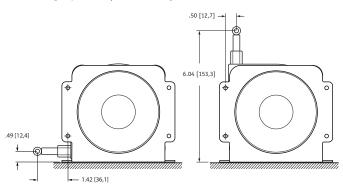


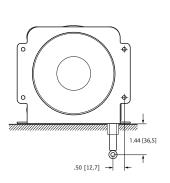


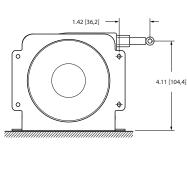
Mounting Options (SGD-80-3): - .50 [12,7] 4.70 [119,3] 0 Φ .53 [13,5] 0 -1.42 [36,1]



Mounting Options (SGD-120-3):

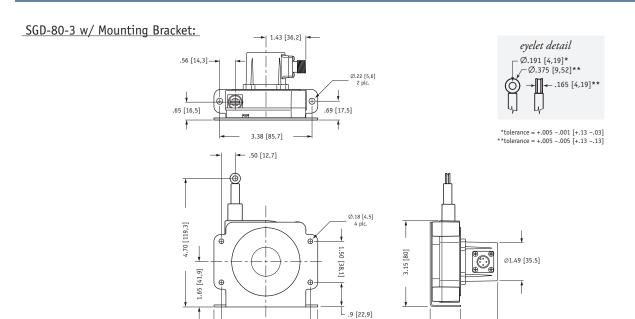






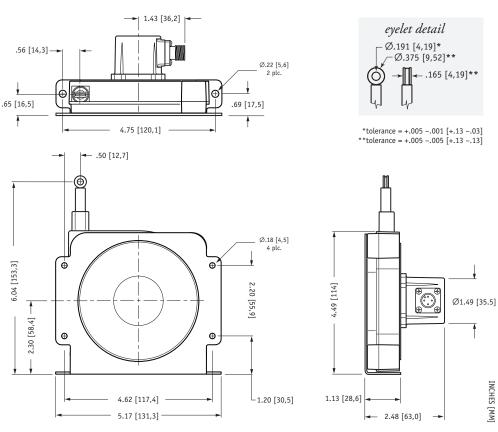
celesco

tel: 800.423.5483 • +1.818.701.2750 • fax: +1.818.701.2799



3.25 [82,6] 3.80 [96,4]

SGD-120-3 w/ Mounting Bracket:



1.13 [28,6]

2.47 [62,7] —

INCHES [MM]